Fast and highly parallelizable phrase table for statistical machine translation

Nikolay Bogoychev

The University of Edinburgh 11 Crichton St, Edinburgh EH8 9LE United Kingdom

n.bogoych@ed.ac.uk

Hieu Hoang

Moses Machine Translation CIC

hieu@moses-mt.org

Abstract

Speed of access is a very important property for phrase tables in phrase based statistical machine translation as they are queried many times per sentence. In this paper we present a new standalone phrase table, optimized for query speed and memory locality. The phrase table is cache free and can optionally incorporate a reordering table within. We are able to achieve two times faster decoding by using our phrase table in the Moses decoder in place of the current state-of-the-art phrase table solution without sacrificing translation quality. Using a new, experimental version of Moses we are able to achieve 10 times faster decoding using our novel phrase table.

1 Introduction

Phrase tables are the most basic component of a statistical machine translation decoder, containing the parallel phrases necessary to perform phrasebased machine translation. Due to the noisy nature of phrase extraction and the large phrase vocabulary, phrase tables' size can reach hundreds of gigabytes in size. Lopez (2008) describes phrase tables of size of half of terabyte. A decade ago it was prohibitively expensive for a phrase table of this size to reside in memory, even if hardware supported it: a gigabyte of RAM back in 2006 costed about a 100 USD, compared to 5 USD in 2016. Because of that for a long time Machine Translation was considered a big data problem and the engineering efforts were focused on reducing the model size. This lead to the creation of several binary phrase table implementations that tackled the memory usage problem: Zens and Ney (2007) and Junczys-Dowmunt (2012b) developed

memory mapped phrase tables which also reduce memory usage using specific datastructures. The former uses a trie (Fredkin, 1960) and the latter uses specific for the purpose phrasal rank encoding. Lopez (2007) and Germann (2015) developed suffix array based phrase tables, which work directly with the parallel corpora in order to enable easier addition of new data, avoid long binarization times and keep memory usage low, but traditional precomputed phrase tables offer better performance. RAM prices have dropped 20 times over the past 10 years and high performance server machines have hundreds of gigabytes of memory. For those machines it is no longer needed to sacrifice query performance in favour of compression techniques such as the one in Junczys-Dowmunt (2012a). Furthermore the machines nowadays are highly parallel and locking caches which didn't hurt performance in the past now prevent implementations from scaling. We have designed a new phrase table called **ProbingPT** based on linear probing hash (Heafield, 2011) for storage and lock-free querying, in order to deliver the best possible performance in modern use cases where memory is not an issue.

2 Implementation

First, we will give a brief overview of Junczys-Dowmunt's (2012b) CompactPT which is currently the state of the art phrase table in terms of both speed and space usage. It uses phrasal rank compression (Junczys-Dowmunt, 2012a) which can be viewed as a form of byte pair encoding (Gage, 1994). The method recursively encodes bigger strings as a composition of several smaller ones until only small units remain. Minimum perfect hashing (Nick Cercone, 1983) is used to hash phrases to their expansions and on top of that bit aligned Huffman encoding is used to fur-

ther compress the phrases. This approach achieves the smallest model size but it has several drawbacks when it comes to lookup. First, minimum perfect hashing requires a secondary hash function called fingerprinting in order to avoid false positives which results in increased CPU usage. Second, while phrasal rank encoding is extremely space efficient, it is quite slow to compute, because of the multitude of random memory accesses necessary to reconstruct a single phrase. The reason is that when a request to read a portion of memory is submitted what is actually fetched is not only the bytes that were requested but also the surrounding bytes. This is because usually when one byte of memory is accessed, the surrounding bytes would also be necessary so memory has been designed to fetch things in small burst, called DRAM bursts. As such peak memory performance can only be achieved by accessing consecutive memory and random memory accesses reduce the total memory bandwidth, because some of fetched bytes are not used.

In order to speed up querying in CompactPT, extensive caching is used but it is not thread local and causes a lot of locking for higher thread count. In our experiments we found that more than 8 threads actually hurt CompactPT's performance. The phrase table also has a mode which disables phrasal rank encoding and caching. In this mode performance at higher thread count doesn't decrease but instead flattens out, however it is unable to achieve better performance than the phrase rank encoding version no matter the thread count.¹ Even if caches don't cause lock contention at higher thread count, they carry additional overhead during runtime. Our goal in design was to eliminate the necessity for cache by using high performance datastructures and eliminate random memory accesses to maximize the memory bandwidth.

2.1 ProbingPT

Our phrase table is based on an existing linear probing hash table implementation (Heafield, 2011). Linear probing hash provides O(1) search time, has a very small overhead per entry stored and is shown to be very fast in practice (Heafield, 2011). The phrase table consists of two byte arrays: The first contains the probing hash table and the second one contains the payloads (phrase prob-

abilities, word alignments and optionally lexically reordering scores) associated with each entry in the hash table. Hashes of the source phrases are used as keys. When the phrase table is queried, the source phrase is hashed and we try to find it in the probing hash table. If it is found inside the hash table we are given a start and end index corresponding to the location of the target phrases associated with the source phrase queried inside the payloads byte array. The payloads byte array stores consecutively in binary format each target phrase together with its scores and word alignment information. We have also provided the option to store lexical reordering information and sparse features. Unlike previous phrase tables implementations, this phrase table doesn't employ any compression method which allows for all target phrases associated with a single source phrase to be fetched in a single memory operation. In contrast, both Junczys-Dowmunt's (2012b) and Zens and Nev (2007) employ pointer chasing during querying in order to extract and reassemble the results. Their approaches are more space-efficient but incur higher memory cost due to increased number of random memory accesses. Furthermore our implementation doesn't require any scratch memory to decompress queries: they can be read directly from the payloads byte array which contributes to its speed and avoids extra memory operations (allocations/deallocations) or the need for caching. Storing lexical reordering information inside the phrase table reduces the memory usage, because we no longer need to store a key for every lexical reordering score, as we reuse the phrase table key. Extracting lexical reordering scores no longer carries an extra performance penalty as querying is tied to the phrase table query and all related scores would be fetched with the same DRAM burst, because they are stored consecutively in memory. To our knowledge, this is the first phrase table implementation that incorporates lexical reordering

The phrase table is part of upstream Moses² but it can also be used standalone.³

3 Experimental setup

For our performance evaluation we used French-English model trained on 2 million EUROPARL sentences. We used a KenLM (Heafield, 2011)

¹https://github.com/moses-smt/mosesdecoder/issues/39

²Anonymous for submission

³Anonymous for submission

language model and cube pruning algorithm (Chiang, 2007) with a pop-limit of 400. We time the end to end translation of 200,000 sentences from the training set. All experiments were performed on a machine with two Xeon E5-2680 processors clocked at 2.7 Ghz with total of 16 cores and 16 hyperthreads and 290 GB of RAM. In all of our figures "32 cores" means 16 cores and 16 hyperthreads. Note that hyperthread do not provide additional computational power but merely permit better resource utilization by allowing more work to be scheduled for the CPU by the OS. This allows the CPU to already have scheduled work to do while a scheduled process is waiting for IO. Using hyperthreads will not necessarily increase performance and in cases with high lock contention it can be detrimental for performance.

3.1 Decoders

We use two different decoders for our experiments: The widely used moses machine translation decoder, available publically and Moses2, an experimental faster version of Moses.⁴ We perform some benchmarks using Moses to show the speedup our implementation offers as a drop-in replacement to existing phrase tables in the widely used decoder. Unfortunately Moses has known multi-threading issues that come from the usage of several functions which call std::locale as part of their initiations, which carries a global lock. As such it is not entirely adequate to use it to measure the performance of the phrase tables because it serves as a bottleneck that might hide performance issues. Thus we used the highly optimized Moses2 to show the speed our phrase table can achieve when it is running on a fast decoder, optimized for multi-threading. Furthermore because of their intrusive nature, integrated lexical reordering tables are only implemented in Moses2. It is expected that when Moses2 matures it will be merged back into Moses master.

3.2 PhraseTables

In our experiments we focus on comparing ProbingPT against CompactPT. There are currently two other phrase tables: PhraseDictionaryOnDisk, a multithreading enabled implementation of the Zens and Ney (2007) phrase table and PhraseDictionaryMemory, an in-memory phrase table which reads in the raw phrase table and puts it

inside a hash map. Junczys-Dowmunt (2012b) has shown that CompactPT is faster than Phrase-DictionaryOnDisk under any condition, so we do not run experiments against it. PhraseDictionaryMemory comes with the downside that it needs to parse in the phrase table first, before decoding can commence, which leads to long loading times and huge memory usage. In our experimental setup, the in-memory phrase table took 20 minutes to load and consumed 86 GBs of memory, more than ten times more memory than any other phrase table. Even when disregarding loading time, we found out that it is consistently 1-5% slower than ProbingPT in various thread configurations. We decided not to include those results, as they do not show anything interesting and because of the aforementioned shortcomings, PhraseDictionaryMemory is seldom used in practice, unless the dataset involved is really tiny.

ProbingPT and CompactPT produced identical translations under the same decoder. In our tests 3 out of 200,000 sentences slightly differ in their translation. This is expected according to Junczys-Dowmunt (2012b) because CompactPT's fingerprinting leads to collisions and extracting the wrong phrase in few rare cases. We conclude that our implementation is correct and can be used as drop-in replacement for CompactPT. We have provided the complete set of conducted experiments on Figure 5 in the appendix. Those are useful if the reader wishes to compare system/user time usage between different configurations.

3.3 Model sizes

Phrase table	Size
ProbingPT	5.8 GB
ProbingPT + Reordering (RO)	8.2 GB
CompactPT	1.3 GB
CompactPT RO	0.6 GB

Table 1: Phrase table sizes

CompactPT which is designed to minimize model size has naturally lower model size compared to ProbingPT. However the extra RAM used is only 2% of the available on our test system which is insignificant. Using the extra memory is justified by the increased performance.

⁴Anonymous for submission

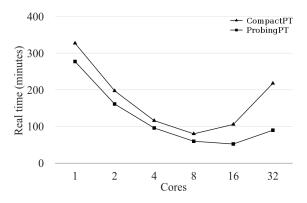


Figure 1: Real time comparison of Moses between ProbingPT and CompactPT together with reordering models based on CompactPT.

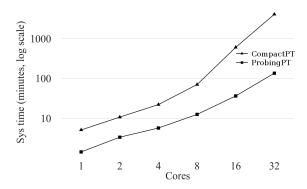


Figure 3: System time comparison of the systems on Figure 2. The comparison is in log scale.

4 Evaluation

Figure 1 shows performance comparison of two systems with CompactPT based reordering tables that differ in the phrase table used. The best performing ProbingPT system here delivers about 30% better performance compared to the corresponding CompactPT system. We see that the CompactPT system doesn't improve its performance when using more than 8 threads, but the ProbingPT one continues to scale further until it starts using hyperthreads.

We find it likely that the performance of the ProbingPT system on Figure 1 is hampered by the inclusion of CompactPT based reordering. Moses doesn't support ProbingPT based reordering and in order to measure the head-to-head performance of the two phrase tables we conducted the same test using two systems that do not use reordering tables and only differ by the phrase table, as shown on Figure 2. We can see that ProbingPT

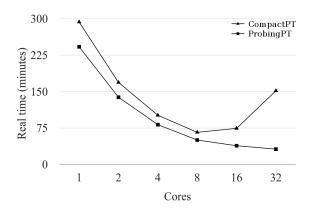


Figure 2: Real time comparison of Moses between ProbingPT and CompactPT

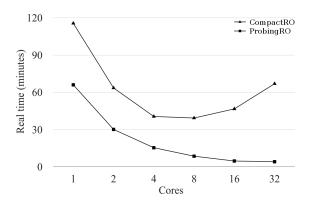


Figure 4: *Moses2* comparison between ProbingPT integrated reordering and CompactPT based reordering. Both systems use ProbingPT as a phrase table.

consistently outperforms CompactPT by 10-20% at lower thread count but the difference grows as much as 5 times in favour of ProbingPT at the maximum available thread count on the system. If we compare the best performance achieved from both system, ProbingPT is capable of delivering twice the performance of CompactPT. It is important to note that ProbingPT's performance always increases with the increase of the thread count, whereas CompactPT's performance doesn't improve past 8 threads. We can also see that the ProbingPT based system can even take advantage of hyperthreads, which is not possible with any system that uses CompactPT based table (Figure 1). On Table 2 we can observe that removing the reordering table from the CompactPT system has a much smaller effect than removing it from the ProbingPT system. This hints that lexicalized reordering only slows down the decoder because it is implemented in a inefficient manner. We can conclude that Moses can achieve faster translation times on highly parallel systems by using ProbingPT.

4.1 Why is CompactPT slower?

In the single-threaded case it likely that CompactPT's many random memory accesses cause it to be slower than ProbingPT, because consecutive memory accesses are much faster due to the DRAM burst effect. When the thread count grows, the performance gap between CompactPT and ProbingPT widens, because of the locking that goes on in the former's cache. This can be seen from Figure 3 which shows the system time used during the execution of the phrase table only test. System time shows how much time a process has spent inside kernel routines, which includes but is not limited to locking and memory allocation. The ProbingPT system uses orders of magnitude less system time compared to the CompactPT one. The system time used in the CompactPT system grows linearly until 8 threads and then the growth rate starts increasing at a faster rate widening the gap with ProbingPT. This is also the reason why CompactPT's performance severely degrades when using hyperthreads. The ProbingPT system on the other hand (Figure 3) increases its usage of system time at a linear rate even when using hyperthreads. We can conclude that the simpler design of ProbingPT scales very well with the increase of number of threads and is suitable for use in modern translation systems running on contemporary hardware.

4.2 Integrated reordering table

As integrated lexical reordering is only available in Moses2 we conducted an experiment where we compare systems using CompactPT based reordering and ProbingPT integrated reordering (Figure 4). The best ProbingPT based system is able to translate all sentences in our test set in only 4 minutes, whereas the best CompactPT reordering system took 39 minutes (Table 3). We also observed limited scaling when using CompactPT based reordering: the best performance was achieved at 8 threads. For contrast with Moses (Table 2) we can see that lexicalized reordering has negligeble impact on performance if it is used within ProbingPT (We believe the reason we are getting slightly worse results when not using a reordering table are due to a bug in our implementation). We are not entirely certain which factor contributed more to the increased performance: having a reordering table based on the faster ProbingPT or the reduced IO and computational resources that the integrated reordering table requires. As we do not currently have a standalone ProbingPT based reordering table we can not say for sure. Nevertheless we achieve 10x speedup by using our novel reordering table within *Moses2*.

4.3 Profiling the code

We were very surprised of the speedup our phrase table offered, particularly in Moses2, because in phrase based decoding, the number of phrase table queries increases linearly with the length of the sentence. They constitute a tiny fraction of the number of language model queries, which are about 1 million per sentence (Heafield, 2013). We decided to investigate our results using Google's profiler.⁵ We profiled the pair of systems, displayed on Figure 4, because they showed the highest relative difference between each other. In the system which has ProbingPT based reordering, the language model is responsible for about 40% of the decoding runtime, compared with only 1% in the Moses2 system with CompactPT based reordering. In the latter system the runtime is dominated by CompactPT search and std::locale locking due to the phrase table using string operations during its search.

In Moses the difference between using ProbingPT and CompactPT is not so apparent, before we go to higher thread count, because the decoder itself is very slow and hides the phrase table inefficiencies. It is clear that even though the phrase table queries are a small part of the full decoding process, they are enough to slow it down 10 times if no other bottlenecks exist. Using ProbingPT for both the phrase table and the reordering model makes for a compelling combination.

5 Future work

In the future we will add support for hierarchical phrase tables inside ProbingPT. In hierarchical machine translation the burden on the phrase table is a lot higher so the improved performance would be even more noticeable. Given the difference between the systems with and without ProbingPT based reordering in Table 3 we believe that adding that feature to Moses will allow us to get performance similar to that in the final column of

⁵https://github.com/gperftools/gperftools

Cores	CompactPT, RO	CompactPT, NoRO	ProbingPT, RO	ProbingPT, NoRO
1	327	300	277	242
2	197	167	161	138
4	116	101	96	82
8	80	66	60	50
16	106	74	52	39
32	218	151	90	31

Table 2: Time (in minutes) it took to translate our test set with Moses with different number of cores used. The systems differ by the type of phrase table used (ProbingPT or CompactPT) and whether they use a reordering table (based on CompactPT). The fastest translation time for each system is highlighted.

Cores	CompactRO	ProbingRO	NoRO
1	116	66	72
2	64	30	35
4	40	15	18
8	39	9	10
16	46	5	6
32	67	4	5

Table 3: Time (in minutes) it took to translate our test set with *Moses2* with different number of cores used. Since the only phrase table that is used is ProbingPT, the systems differ by the reordering table used. The fastest translation time for each system is highlighted.

Table 2, while maintaining the quality of the more complex model described in the first column of the same table.

6 Conclusion

As hardware evolves extremely fast, it may prove useful to revisit old problems which are considered solved. The new available technology compels us to reconsider our priorities and decisions we took in the past.

We designed a faster phrase table that is able to take full advantage of the modern highly parallel CPUs. It shows better performance than related work and also scales better with higher thread count and it helped us expose performance issues in Moses. We believe ProbingPT is useful to industry and researchers who use modern server machines with many cores and a lot of main memory. Enthusiast machine translation users would probably prefer to use CompactPT as it is most suitable when memory is limited and the thread count is low.

Acknowledgements

This work was conducted within the scope of the Horizon 2020 Innovation Action *Modern MT*, which has received funding from the European Unions Horizon 2020 research and innovation programme under grant agreement No 645487.

This work is sponsored by the Air Force Research Laboratory, prime contract FA8650-11-C-6160. The views and conclusions contained in this document are those of the authors and should not be interpreted as representative of the official policies, either expressed or implied, of the Air Force Research Laboratory or the U.S. Government.

We thank Adam Lopez, Kenneth Heafield, Ulrich Germann, Rico Sennrich, Marcin Junczys-Dowmunt, Nathan Schneider, Sorcha Gilroy, Clara Vania and the anonymous reviewers for productive discussion of this work and helpful comments on previous drafts of the paper. Any errors are our own.

References

David Chiang. 2007. Hierarchical phrase-based translation. *Comput. Linguist.*, 33(2):201–228, June.

Edward Fredkin. 1960. Trie memory. *Commun. ACM*, 3(9):490–499, sep.

Philip Gage. 1994. A new algorithm for data compression. *C Users J.*, 12(2):23–38, February.

Ulrich Germann. 2015. Sampling phrase tables for the moses statistical machine translation system. *Prague Bull. Math. Linguistics*, 104:39–50.

Kenneth Heafield. 2011. KenLM: faster and smaller language model queries. In *Proceedings of the EMNLP 2011 Sixth Workshop on Statistical Machine Translation*, pages 187–197, Edinburgh, Scotland, United Kingdom, July.

- Kenneth Heafield. 2013. Efficient Language Modeling Algorithms with Applications to Statistical Machine Translation. Ph.D. thesis, Carnegie Mellon University, September.
- Marcin Junczys-Dowmunt. 2012a. Phrasal rankencoding: Exploiting phrase redundancy and translational relations for phrase table compression. *Prague Bull. Math. Linguistics*, 98:63–74.
- Marcin Junczys-Dowmunt. 2012b. A space-efficient phrase table implementation using minimal perfect hash functions. In *Text, Speech and Dialogue 15th International Conference, TSD 2012, Brno, Czech Republic, September 3-7, 2012. Proceedings*, pages 320–327.
- Adam Lopez. 2007. Hierarchical phrase-based translation with suffix arrays. In *Proceedings of the 2007 Joint Conference on Empirical Methods in Natural Language Processing and Computational Natural Language Learning (EMNLP-CoNLL)*, pages 976–985, Prague, Czech Republic, June. Association for Computational Linguistics.
- Adam Lopez, 2008. *Tera-Scale Translation Models via Pattern Matching*, pages 505–512. Coling 2008 Organizing Committee, 8.
- John Boates Nick Cercone, Max Krause. 1983. Minimal and almost minimal perfect hash function search with application to natural language lexicon design. *CAMWA*, 9(1):215–231.
- Richard Zens and Hermann Ney. 2007. Efficient phrase-table representation for machine translation with applications to online mt and speech translation. In *Human Language Technology Conf. / North American Chapter of the Assoc. for Computational Linguistics Annual Meeting*, pages 492–499, Rochester, NY, April.

A Experiments Matrix

Figure 5: A matrix of all experiments conducted. 16 + 16 hyper sys Cores/Variant + compactreord 16 sys 8 sys 4 sys 2 sys sys real real user real user real user user user real user Moses1 + compactpt 6175m37.16s 8m6.706s 217m58.10s 1072m12.89s 116m1.57s 105m37.01s 127m49.32s 36m47.68s 17m28.34s 374m27.39s 197m18.17s 318m46.127s 327m3.554s 600m33.02s 501m11.52s 423m32.44s 79m56.00s 779m59.18s user user real user user real user real real sys sys real + no reord Moses1 + compactpt moses1 + probing 292m44.73s 4115m3.50s 607m53.22s 66m0.99s 287m36.13s 74m10.77s 168m36.05s 5m6.16s151m22.90s 562m59.64s 70m31.53s 449m3.61s 22m9.95s 378m36.98s 101m4.74s 10m43.95s 325m28.96s 709m57.34s real user sys user real real user real sys user real sys real user compactreord 277m10.41s 59m41.43s 89m46.79s 52m15.47s 95m55.83s 2188m54.82s 205m19.05s 612m47.32s 36m35.65s 433m34.24s 14m48.15s 366m26.63s 314m7.35s 161m24.43s 3m48.58s 273m16.02s 668m15.93s 7m52.60suser real sys user sys user sys user real real real real + no reord moses1 + probing 81m43.00s 31m25.80s 3m21.41s138m8.04s 241m51.16s 36m28.92s 38m25.06s 12m32.91s 383m49.20s 50m14.49s 5m42.96s 319m20.53s 272m17.22s 1m26.12s 240m23.27s 135m58.88s 557m28.61s 752m32.02s sys user sys real user user real real real moses2 + probing real sys real sys user sysuser + compactreord 115m35.32s 40m34.79s 63m33.20s 3m10.58s112m26.00 1903m43.26s 64m17.28s 46m43.13s 39m19.77s 11m50.91s 6m36.93s66m54.80s 681m40.37s 25m20.14s 150m12.16s 120m21.88 233m23.18s 288m40.73s user user user real sys real sys real sys real + integratedRO moses2 + probing 66m2.933s 4m7.794s 0m25.914s 15m24.667s 0m48.234s 30m9.780s 2m33.317s 63m18.006s 0m57.126s 0m30.157s 4m42.100s 0m26.249s 67m57.790s 8m35.280s 61m5.165s 129m38.242s 74m3.060s 59m27.849s sys sys user user user user real user real real real + no reord moses2 + probing 0m32.56s 35m18.24s 0m42.36s 0 m 38.95 s5m12.37s 5m57.21s 81m25.37s 10m17.52s 71m27.24s 0m32.35s18m30.99s 69m53.43s 1 m 3.68 s72m28.06s 1m21.11s 163m29.34s 93m42.05s 73m22.10s